

# KR-100 Regulator Specifications **Table of Contents**

- 2. Specifications and Data Sheet
- 3. Configuration Overview
- 4. Regulator with Manual Operator Installation Drawing
- 5. Regulator with Failsafe Air Operator Installation Drawing
- 6. Regulator with Failsafe Hydraulic Operator Installation Drawing
- 7. Regulator with Hydraulic Pilot Operator Installation Drawing
- 8. General Assembly Overview
- 9. P Model Configurations Assembly Drawing
- 10. Failsafe Air and Hydraulic Operators Assembly Drawing
- 11. Tamper Proof Conversion Kit Instructions



All PacSeal Hydraulics' KR Pressure Regulators are designed with ShearFlo® metal-to-metal sealing technology. ShearFlo® sealing technology features:

- High cycle life and anti-wear design is suitable for critical service applications, including contaminated fluids.
- Leak proof, contaminant resistant metal-to-metal seal is accomplished by lapping and polishing hardened stainless steel sealing elements to exacting standards of finish and flatness.
- The sealing elements are spring preloaded and pressure energized, which maintains contact between the two sealing surfaces at all times.

All KR Regulators are tested to PacSeal's strict quality control standards to ensure proper function and reliability. Every ShearFlo® sealing component in a repair kit is inspected to ensure trouble-free performance after field maintenance and repair.

PacSeal Hydraulics' KR Pressure Regulators serve as pressure reducing and regulating valves to maintain system pressure at a desired value (set pressure) which is below that of the supply pressure.

The operator controls the outlet pressure by modulating the compression of springs that act on a pressurized piston. This in turn balances the hydraulic load inside the body. The operator options are as follows:

- Manual
- Failsafe Air Motor with Manual Override
- Failsafe Hydraulic Motor with Manual Override
- Hydraulic Pilot

General Specifications				
Supply Port Size	1 in. NPT or SAE ORB (2X)			
Outlet Port Size	1-1/2 in. NPT or SAE ORB			
Vent Port Size	1 in. NPT or SAE ORB			
Working Pressure Options (Liquid)	3000 or 5000 psi			
Regulated Outlet Pressure Options	See Product Configurator			
Cv Factor Outlet	9.4			
Cv Factor Vent	1.4			
Rated Flow	75 gpm			
Temperature Rating (Regulators and Failsafe Air Motors)	-40° to 250°F			
Fluid Media	Hydraulic oil or lubricated water <sup>1</sup>			
Weight	See installation drawings			
N	Naterials			
ShearFlo Sealing Components (i.e. Rotor and Seal Rings)	Hardened stainless steel <sup>1</sup>			
Body	Carbon Steel			
Flanges and Operators	Carbon Steel			
Hardware	Coated Carbon Steel			
O-rings	Buna-N (N), Viton (V), or EPR (E)			
Backup Rings	Teflon			
15				

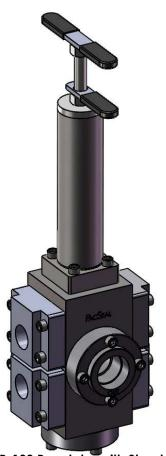
<sup>1</sup>For water based media, special alloy seal rings may be required for optimum perfomance and durability - Contact PacSeal for details.

Model	Supply Pressure [psi]	Regulated Outlet Pressure [psi]	Deadand Range [psi]*
R	3000 /5000	300-2000	100-200
Р	3000/5000	50-5000	0-100


\*Deadband is the difference between the set pressure and the actual outlet pressure that triggers the KR to open or vent. The deadband will vary depending on factors that influence the friction between the seal rings and flow plates, such as: type of fluid and lubricity properties, temperature, differential pressure between supply and regulated outlet, seal ring and flow plate wear condition, and lastly interpretation influenced by gauge sensitivity. The Reset Range or Hysteresis is within +/- 150 psi for all models.

					KK 100 Kegolulolo
Basic Model	Ports	Supply Pressure	odel Number Co <b>Regulated Ou</b> <u>Rated Range<sup>1</sup></u>	_	Operator
	N NPT	<b>3</b> 3000 psi	<u>karoa kango</u>		<b>M</b> Manual
KR-100	<b>S</b> SAE <b>5</b> 5000 psi	<b>R</b> 300-2000 psi	100-200 psi	FSA Failsafe Air Motor	
					FSH Failsafe Hydraulic Motor
			<b>P</b> <sup>2</sup> 50-5000 psi	0-100 psi	<b>H</b> Hydraulic Pilot
Notes:		lated Outlet Pressure co perating pressure.	annot exceed supply pres	ssure. Absolute Outl	et Pressure is 0 psi up to 25% above the

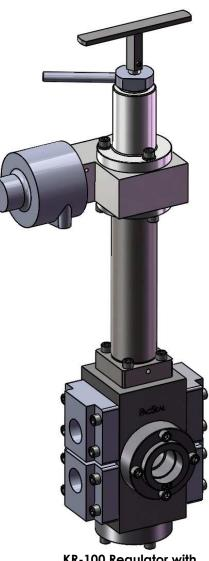
<sup>&</sup>lt;sup>2</sup> Maximum rated regulated outlet pressure matches the supply pressure for a regulator with the Hydraulic Pilot operator.




KR-100 Regulator with Standard Ports (NPT/SAE) and Manual Operator Example: KR-100N3RM



KR-100 Regulator with Hydraulic Pilot Operator Example: KR-100N5PH



KR-100 Regulator with Failsafe Air Motor Operator Example: KR-100S3RFSA



KR-100 Regulator with Failsafe Hydraulic Motor Operator Example: KR-100N5RFSH



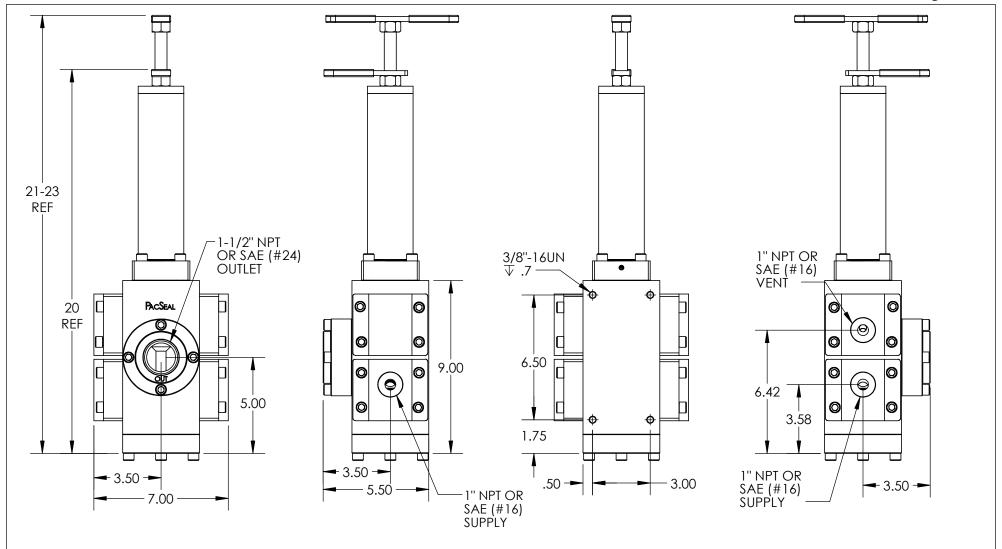
## PROPRIETARY AND CONFIDENTIAL

THE INFORMATION CONTAINED IN THIS DRAWING IS THE SOLE PROPERTY OF PacSeal.

ANY REPRODUCTION IN PART OR AS A WHOLE WITHOUT THE WRITTEN PERMISSION OF PacSeal IS PROHIBITED.

TITLE

Configuration Overview SIZE REV A 6 SHEET 3 OF 11



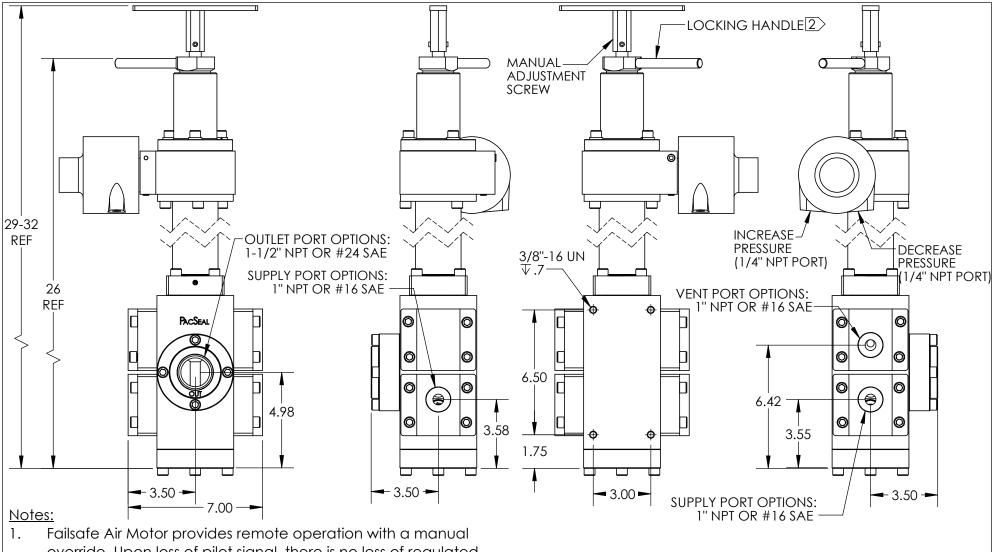
## Notes:

- Adjustment handle can be threaded in or out to increase or decrease compression on the spring and thus on the regulated outlet pressure.
- 2. Model configuration (Regulated Outlet Pressure) option: R
- 3. Weight 68 lb.
- 4. All dimensions are consistent for KR-100 NPT or SAE ORB porting options, regardless of supply/outlet pressure and operator selection.



2

5 4 3



- override. Upon loss of pilot signal, there is no loss of regulated outlet pressure.
- Turn locking handle clockwise to lock for failsafe operation. Turn locking handle counter-clockwise to unlock for manual operation/override.
- Recommened Air Supply 115 psi max. 3.
- Model configuration (Regulated Outlet Pressure) option: R 4.
- Weight 96 lb. 5.
- All dimensions are consistent for KR-75 NPT or SAE ORB porting 6. options, regardless of supply/outlet pressure and operator selection.



2

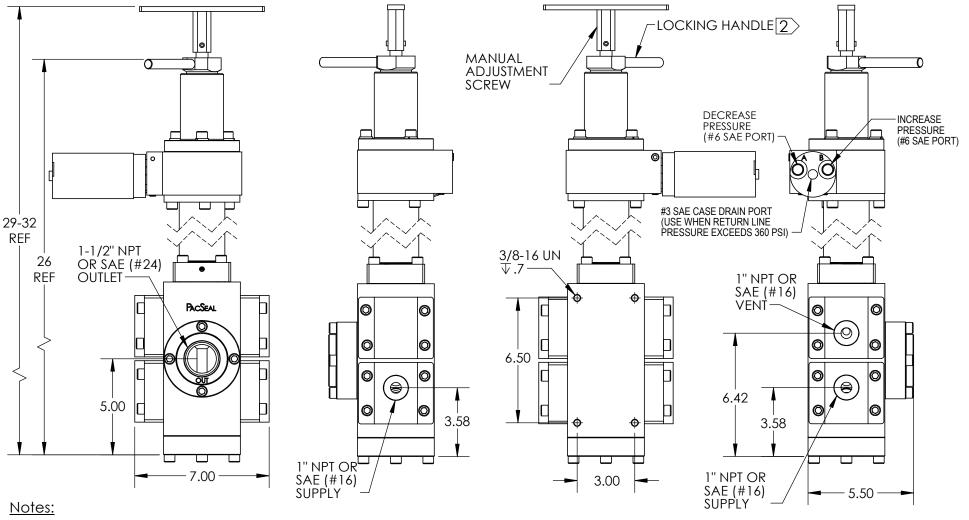
#### PROPRIETARY AND CONFIDENTIAL

THE INFORMATION CONTAINED IN THIS DRAWING IS THE SO PROPERTY OF PacSeal. ANY REPRODUCTION IN PART OR AS A WHOLE WITHOUT THE

WRITTEN PERMISSION OF PacSeal Hydraulics IS PROHIBITED.

TITLE Regulator w/ Failsafe Air Operator (NPT/SAE) **Installation Drawing** 

REV SHEET 5 OF 11



- Failsafe Hydraulic Motor provides remote operation with a manual override. Upon loss of pilot signal, there is no loss of regulated outlet pressure.
- Turn locking handle clockwise to lock for failsafe operation. Turn locking handle counter-clockwise to unlock for manual operation/override.
- 3. Max Hydraulic Motor Supply Pressure 1500 psi
- 4. Model configuration (Regulated Outlet Pressure) option: R
- 5. Weight 93 lb.
- 6. All dimensions are consistent for KR-100 NPT or SAE ORB porting options, regardless of supply/outlet pressure and operator selection.



2

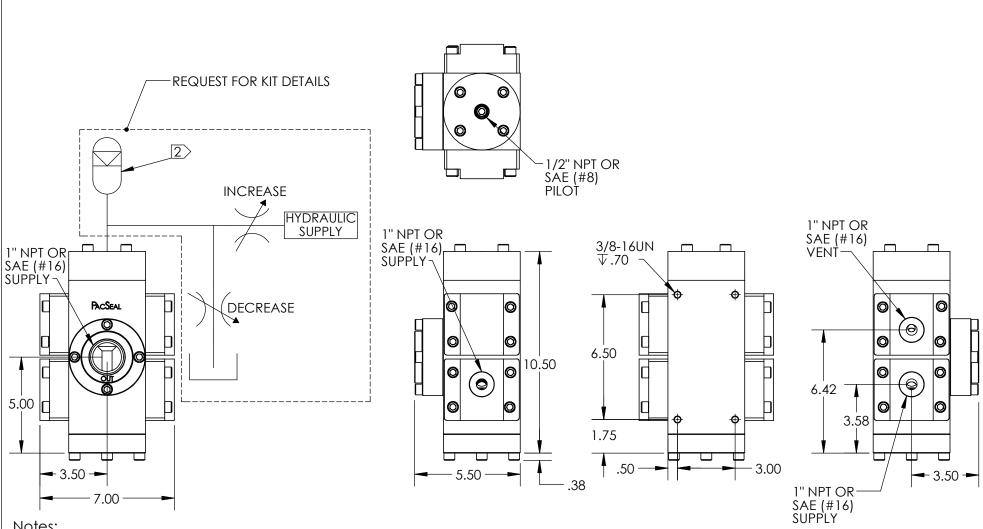
#### PROPRIETARY AND CONFIDENTIAL

THE INFORMATION CONTAINED IN THIS DRAWING IS THE SOLE PROPERTY OF PacSeal.

ANY REPRODUCTION IN PART OR AS A WHOLE WITHOUT THE WRITTEN PERMISSION OF PacSeal Hydraulics IS PROHIBITED.

Regulator w/ Failsafe
Hydraulic Operator
(NPT/SAE)
Installation Drawing

SIZE REV A 6



### Notes:

- A remote, variable hydraulic signal operates on a piston with a 1:1 ratio which allows for the most precisely controlled outlet pressures of all options. Loss of hydraulic pilot pressure will result in the outlet venting to tank.
- Minimum 1 Pint Accumulator is recommended for operation
- 3. Model configuration (Regulated Outlet Pressure) option: P
- Weight 58 lb. 4.
- All dimensions are consistent for KR-100 NPT or SAE ORB porting options, regardless of supply/outlet pressure and operator selection.



2

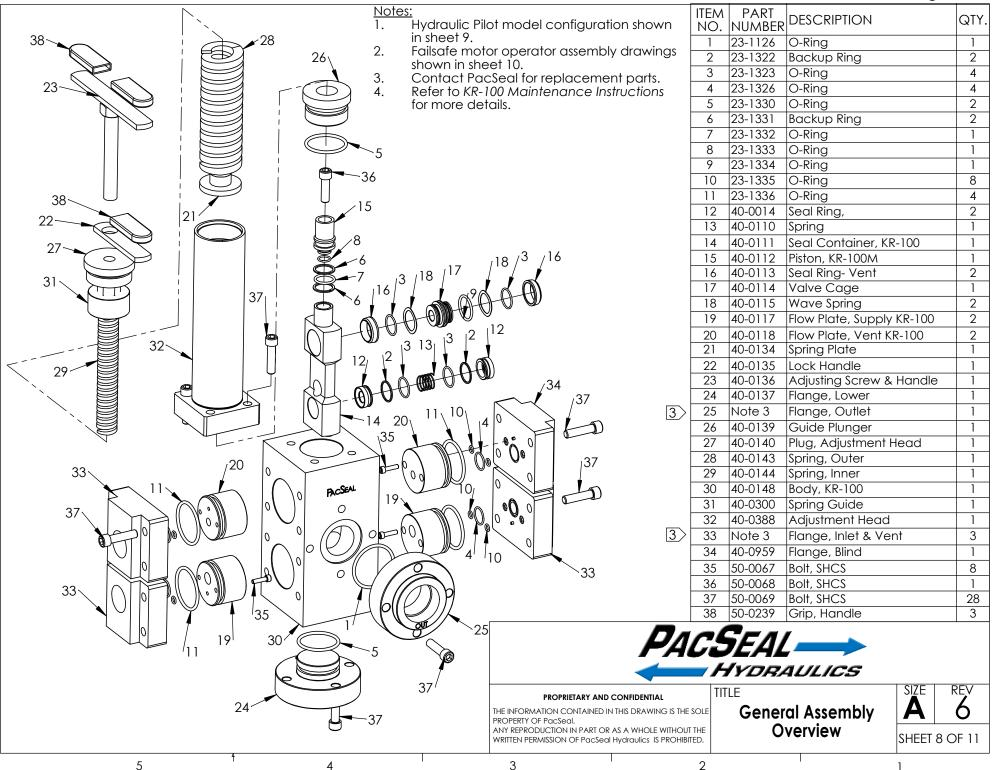
#### PROPRIETARY AND CONFIDENTIAL

THE INFORMATION CONTAINED IN THIS DRAWING IS THE SOLE PROPERTY OF PacSeal. ANY REPRODUCTION IN PART OR AS A WHOLE WITHOUT THE

WRITTEN PERMISSION OF PacSeal IS PROHIBITED.

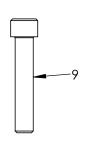
TITLE KR-100 Regulator w/ Hydraulic Pilot Operator (NPT/SAE) Installation Drawina

SIZE REV SHEET 7 OF 11

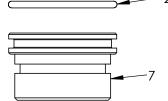


Notes:

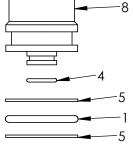
1. The listed components vary based on Regulated Outlet Pressure, while all other regulator components (shown in sheet 8 "General Assembly Overview") are











8
4
5
5

Model	Supply Pressure (psi)	Regulated Outlet Pressure (psi)	Deadband (psi)
Р	3000/5000	50-5000	0-100

ITEM NO.	PART NUMBER	DESCRIPTION	QTY.
1	23-1124	O-Ring	1
2	23-1126	O-Ring	1
3	23-1330	O-Ring	1
4	23-1333	O-Ring	1
5	23-1342	Backup Ring	2
6	40-0304	Hydraulic Head	1
7	40-0315	Piston Guide, R	1
8	40-2713	Piston, R	1
9	50-0080	Bolt	1

KR-100 P Regulator (Hydraulic Pilot)



PROPRIETARY AND CONFIDENTIAL

THE INFORMATION CONTAINED IN THIS DRAWING IS THE SOLE PROPERTY OF PacSeal.

ANY REPRODUCTION IN PART OR AS A WHOLE WITHOUT THE WRITTEN PERMISSION OF PacSeal IS PROHIBITED.

TITLE **P** Model Configuration Assembly Drawing SHEET 9 OF 11

**REV** SIZE

